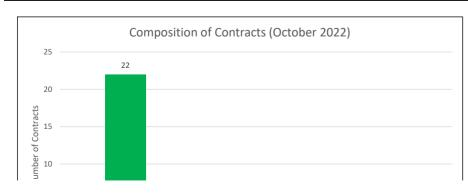
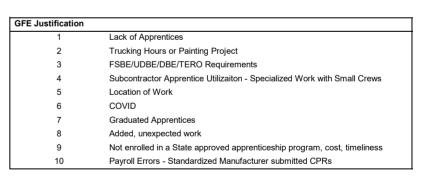
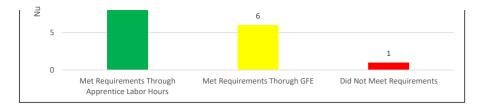
Contract	Project Name	Prime Contractor	Contract	Contract	Physical	Contract	NOC Filed	Total Contract	County	Combined APP	Combined JL Hours	Combined Total Hours	Combined	Met Apprentice	GFE On	GFE	GFE	In
#			Туре	Awarded	Completion	Completion		Amount		Hours			APP %	Labor Hours	File	Approved	Reason Code	Compliance
9407	2019 EASTERN REGION CHIP SEAL	CENTRAL WASHINGTON ASPHALT INC	DBB	3/27/2019	7/17/2019	11/29/2021	1/13/2022	\$9,222,222.22	Eastern Region	5,156.00	23,442.00	28,598.00	18.03%	YES	N/A	N/A		YES
9319	468th Ave SE to W Summit Rd WB - Rehab Concrete	Acme Concrete Paving. Inc.	DBB	11/19/2018	8/28/2021	11/24/2021	8/30/2022	\$21,274,148.25	King	15,409.75	81,243.28	96,653.03	15.94%	YES	N/A	N/A		YES
9353	SR 510 MP 6.26 to MP 8.88 Meridian Rd SE Roundabout and Paving	ACTIVE CONSTRUCTION INC	DBB	12/28/2018	4/12/2021	10/31/2021	2/8/2022	\$2,484,484.00	Thurston	1,287.00	6,816.32	8,103.32	15.88%	YES	N/A	N/A		YES
8560	SR 9- 32nd St SE & 84th St NE Safety Improvements	RODARTE CONSTRUCTION INC	DB	2/26/2014	6/24/2019	11/12/2019	3/28/2022	\$5,699,005.00	Snohomish	3,895.00	21,180.00	25,075.00	15.53%	YES	N/A	N/A		YES
9018	US 101-Coffee Creek Remove Fish Barrier	PARSONS/SCARSELLA JOINT VENTRE	DB	9/28/2017	2/2/2021	5/20/2022	9/6/2022	\$13,889,997.00	Mason	6,216.00	29,578.54	35,794.54	17.37%	YES	N/A	N/A		YES
9366	Pioneer Memorial Bridge Painting	BLASTECH ENTERPRISES INC	DBB	3/18/2019	8/7/2020	5/26/2021	6/2/2021	\$6,503,624.00	Benton/Franklin	4,121.30	22,519.00	26,640.30	15.47%	YES	N/A	N/A		YES
9491	5th Street to South H Street Paving & ADA Compliance	ROGNLINS INC	DBB	12/17/2019	7/30/2021	6/9/2022		\$5,590,134.90	Grays Harbor	5,259.50	25,994.01	31,253.51	16.83%	YES	N/A	N/A		YES
9385	BULLFROG RD VIC	KUNEY, MAX J CO	DBB	3/25/2019	10/14/2021	7/25/2022		\$14,801,298.50	Kittitas	16,435.50	61,473.77	77,909.27	21.10%	YES	N/A	N/A		YES
9184	Columbia River Bridge at Puget Island Painting and Deck Replacement	ROYAL BRIDGE INC	DBB	2/5/2018	9/30/2020	9/7/2022		\$13,678,650.76	Wahkiakum	8,551.00	21,538.75	30,089.75	28.42%	YES	N/A	N/A		YES
9487	EASTSIDE OF STEVENS PASS PAVING	INTERSTATE CONCRETE AND ASPHALT	DBB	11/26/2019	6/21/2021	5/20/2022		\$3,053,997.31	Chelan	868.75	8,851.72	9,720.47	8.94%	NO	YES	YES	2, 3, 4, 6	
9564	I-5, Cowlitz River Bridges Painting - 009564	LIBERTY MAINTENANCE INC	DBB	6/1/2020	7/5/2021	9/15/2022		\$7,248,747.98	Lewis	5,216.00	30,415.85	35,631.85	14.64%	NO	YES	YES	7	YES
9247	I-82 South Union Gap Interchange	HAMILTON CONST CO	DB	11/15/2018	11/15/2020	1/14/2022		\$14,128,990.00	Yakima	7,815.25	38,442.00	46,257.25	16.90%	YES	N/A	N/A		YES
9151	I-90, Floating Bridges Replace Anchor Cables	AMERICAN BRIDGE COMPANY	DBB	10/30/2017	11/6/2018	1/6/2020		\$5,755,000.00	King	4,444.00	37,172.00	41,616.00	10.68%	NO	YES	YES	4	YES
9507	I-90, GARDEN SPRINGS TO BROADWAY AVE RAMP METERS - 009507	NORTHEAST ELECTRIC LLC	DBB	1/16/2020	5/19/2021	3/2/2022		\$2,873,828.50	Spokane	1,795.50	5,580.19	7,375.69	24.34%	YES	N/A	N/A		YES
9638	I-90, George East - Paving - 009638	CENTRAL WASHINGTON ASPHALT INC	DBB	2/2/2021	7/8/2021	7/15/2022		\$5,841,176.26	Grant	2,613.75	10,967.71	13,581.46	19.24%	YES	N/A	N/A		YES
9616	I-90, Stevens Rd Vic to Vantage - Paving - 009616	AMERICAN ROCK PRODUCTS	DBB	12/17/2020	10/22/2021	6/27/2022		\$3,724,196.48	Kittitas	1,116.96	11,297.20	12,414.16	9.00%	NO	YES	YES	2, 4, 6, 8	YES
9610	I-90, Tokio to Lincoln Co Line Paving - 009610	CENTRAL WASHINGTON ASPHALT INC	DBB	11/30/2020	8/31/2021	3/16/2022		\$3,247,641.20	Adams	1,446.00	6,695.29	8,141.29	17.76%	YES	N/A	N/A		YES
9419	Lacamas Creek Bridge Replacement	FARLINE BRIDGE INC	DBB	4/15/2019	3/19/2021	3/21/2022		\$3,238,905.33	Lewis	2,874.50	12,369.21	15,243.71	18.86%	YES	N/A	N/A		YES
8865	Little Bear Creek Fish Barrier Removal	OLSON BROTHERS EXCAVATING INC	DBB	4/8/2016	3/26/2020	12/20/2021		\$4,995,036.50	King	3,610.50	14,836.85	18,447.35	19.57%	YES	N/A	N/A		YES
9519	SCR 2020 Region Wide Chip Seal and Pavement Preservation	AMERICAN ROCK PRODUCTS	DBB	2/19/2020	10/15/2021	7/6/2022		\$2,900,004.60	Yakima, Benton, Walla Walla, Kittitas	2,240.15	15,351.98	17,592.13	12.73%	NO	YES	YES	2, 4, 6	YES
9445	SR 14 - Wind River Rd - Intersection Improvements	CRESTLINE CONST COMPANY LLC	DBB	5/28/2019	9/16/2021	7/21/2022		\$3,399,638.50	Skamania	15.00	1,408.25	1,423.25	1.05%	NO	YES	NO	9	NO
9650	SR 202, Snoqualmie Falls Pk to Boalch Ave NW Paving & ADA - 009650	LAKESIDE INDUSTRIES INC	DBB	3/1/2021	1/20/2022	6/28/2022		\$2,048,650.00	King	1,512.50	7,815.50	9,328.00	16.21%	YES	N/A	N/A		YES
8625	SR 520 W. Approach Bridge N.	FLATIRON WEST INC	DBB	7/23/2014	2/20/2019	12/21/2021		\$199,537,370.50	King	137,768.00	550,105.68	687,873.68	20.03%	YES	N/A	N/A		YES
9198	SR 96, I-5 I/C Vic to SR 9 Vic Paving & ADA Compliance	CADMAN MATERIALS INC	DBB	4/2/2018	9/30/2020	3/21/2022		\$6,954,955.60	Snohomish	5,069.00	21,795.75	26,864.75	18.87%	YES	N/A	N/A		YES
9541	US 395, Franklin Co Line to Lee Rd SB Lanes - Paving - 009541	CENTRAL WASHINGTON ASPHALT INC	DBB	4/20/2020	10/27/2020	8/23/2022		\$2,888,888.00	Adams	1,444.75	7,434.86	8,879.61	16.27%	YES	N/A	N/A		YES
9469	WSDOT I5 SB Traffic Management	MILL PLAIN ELECTRIC INC	DBB	9/9/2019	1/25/2022	7/21/2022		\$4,794,902.00	Clark, Cowlitz	4,284.50	10,346.49	14,630.99	29.28%	YES	N/A	N/A		YES
8991	Chamber Way Bridge	QUIGG BROS INC	Emergency	5/4/2017	7/9/2020	11/12/2020		\$10,930,000.00	Lewis	5,391.00	27,212.00	32,603.00	16.54%	YES	N/A	N/A		YES
9500	NCR SEAL 2020	GRANITE CONSTRUCTION COMPANY	DBB	12/17/2019	10/16/2020	3/31/2022		\$6,231,000.00	Okanogan/Grant	1,860.00	16,534.56	18,394.56	10.11%	NO	YES	YES	3, 4, 5, 6	YES
9197	S. Fork Newaukum River Bridge Replacement	OREGON STATE BRIDGE CON INC	DBB	2/12/2018	6/11/2021	11/1/2022		\$5,010,135.00	Lewis	2,420.00	13,608.25	16,028.25	15.10%	YES	N/A	N/A		YES
										260,137.16	1,142,027.01	1,402,164.17	18.55%					

2022 Summary (Through October 2022)												
NUMBER OF CONTRACTS	29			COMBINED LABOR HOURS								
Met Requirements Through Apprentice Labor Hours	22		75.86%	Total Apprentice Hours	260,137.16							
Met Requirements Thorugh GFE	6		20.69%	Total Journeyman Hours	1,142,027.01							
Did Not Meet Requirements	1		3.45%	Total Labor Hours	1,402,164.17							
				2022 Apprentice Utilization (Through October 2022)	18.55%							
Avg. App. % Projects meeting goal through labor		18.80%										
Avg. App. % Projects meeting goal through GFE		9.59%										







Contract	Project Name	Prime Contractor	Contract	Physical	Contract	Total Contract	Complete	County	Combined App	Combined JL Hours	Combined Total Hours	Combined	GFE	Comments
#			Awarded	Completion	Туре	Amount	(based on %		Hours (PWIA + AUR)	(PWIA + AUR)	(PWIA + AUR)	App %	On	1
					1		paid in CCIS)					(PWIA +	File	1
					1 1							AUR)		i l